# FAMILY ACTIVE SHOOTER PLANNING

- SIGN-IN SHEET
- EMERGENCY PROCEDURES
- BREAKS
- Restrooms
- CELL PHONES
- Course evaluation forms



# DISPATCHER: "911, WHAT IS THE NATURE OF YOUR EMERGENCY?"

#### CALLER:

"THERE'S SOMEBODY WITH A GUN IN THE MAIN ENTRANCE TO THE MALL AND I DON'T . . ."

Active shooter situations are unpredictable and evolve quickly.

Are you prepared?



### COURSE OBJECTIVES


- RESPOND TO AN ACTIVE SHOOTER SITUATION.
- LAW ENFORCEMENT OFFICERS WHO ARE RESPONDING TO THE SITUATION.
- FAMILY ACTIVE SHOOTER PLANNING

# ACTIVE SHOOTER BOOKLET


- INDIVIDUALS
- MANAGERS
- EMPLOYEES
- HTTPS://WWW.EAPWORKSHOP.

  COM/11932/FILES/628EF52F2

  A3F1 1653536047 ACTIVESHOOTER-BOOKLET.PDF



# ACTIVE SHOOTER INCIDENTS



# DISCUSSION:

What actions should you take to keep yourself safe in an active shooter situation?

# HOW TO RESPOND

- Run
- HIDE
- FIGHT

### HAVE AN ESCAPE ROUTE AND PLAN IN MIND



### IMPORTANT INFORMATION

- Provide law enforcement or 911 Operators with:
  - LOCATION OF SHOOTER.
  - NUMBER OF SHOOTERS.
  - PHYSICAL DESCRIPTION OF SHOOTERS.
  - NUMBER AND TYPES OF WEAPONS.
  - NUMBER OF POTENTIAL VICTIMS.



### HIDE

- BE OUT OF THE ACTIVE SHOOTER'S VIEW (CONCEALMENT)
- PROVIDE PROTECTION IF SHOTS ARE FIRED (COVER)
- DON'T RESTRICT OPTIONS FOR MOVEMENT (ESCAPE)



### KEEPING YOURSELF SAFE WHILE HIDING



- LOCK THE DOOR
- HIDE BEHIND LARGE ITEM (E.G., CABINET, DESK)
- SILENCE CELL PHONE
- REMAIN QUIET

# FIGHT



#### AS AN ABSOLUTE LAST RESORT:

- ACT AS AGGRESSIVELY AS POSSIBLE.
- THROW ITEMS AND USE IMPROVISED WEAPONS.
- WORK TOGETHER TO INCAPACITATE THE SHOOTER.
- COMMIT TO YOUR ACTIONS.

#### **ACTIVITY: WHAT MOULD YOU DOS**

- INSTRUCTIONS: WORKING AS A TEAM:
- 1. LOOK AROUND THE ROOM. CONSIDER WHAT YOU WOULD DO IN AN ACTIVE SHOOTER SITUATION AND WHETHER IT WOULD BE BETTER TO RUN OR HIDE.
- 2. Come up with a list of actions you would take to protect yourself and those around you.
- 3. RECORD THE LIST ON CHART PAPER.
- 4. SELECT A SPOKESPERSON AND BE PREPARED TO PRESENT THE LIST IN 5 MINUTES.

### DISCUSSION: WHEN LAW ENFORCEMENT ARRIVES

What actions should you take when law enforcement arrives?

### REACTING TO LAW ENFORCEMENT

- PLAY VIDEO
- <a href="https://www.screencast.com/t/8wz5">https://www.screencast.com/t/8wz5</a>
  <a href="https://www.screencast.com/t/8wz5">xxzv8z3</a>

# LAW ENFORCEMENT'S ROLE

- STOP THE ACTIVE SHOOTER.
- PROCEED TO AREA WHERE LAST SHOTS HEARD.
- FIRST PRIORITY IS TO ELIMINATE THE THREAT.



# LEO RESPONSE

Why do police need to see your hands?

- DO NOT ATTEMPT TO MOVE WOUNDED PEOPLE.
- KEEP YOUR HANDS VISIBLE.
- FOLLOW POLICE INSTRUCTIONS.



# SAFE LOCATION



- THE SITUATION IS UNDER CONTROL.
- ALL WITNESSES ARE IDENTIFIED AND QUESTIONED.

# DISCUSSION: PREPARATION

How can you prepare for an active shooter situation?

# HOW TO PREPARE



- DEVELOP A FAMILY EMERGENCY ACTION PLAN.
- CONDUCT TRAINING.

### FAMILY ACTIVE SHOOTER PLANNING




- IDENTIFYING THE SOUND OF GUNFIRE.
- REACTING QUICKLY.
- CALLING 911.
- REACTING WHEN LAW ENFORCEMENT ARRIVES.
- ADOPTING A SURVIVAL MINDSET DURING A CRISIS.

#### COURSE SUMMARY

- Run, Hide, Fight.
- CALL 911 WHEN IT IS SAFE TO DO SO!
- ALWAYS TAKE NOTE OF THE TWO NEAREST EXITS.
- BE AWARE OF YOUR ENVIRONMENT AND POSSIBLE DANGERS.
- LAW ENFORCEMENT ROLE
- FAMILY ACTIVE SHOOTER PLANNING



### FEEDBACK



Please complete the course evaluation form.

https://www.cognitoforms.com/EAPLLC1/ TrainingEvaluation

Your comments are important!